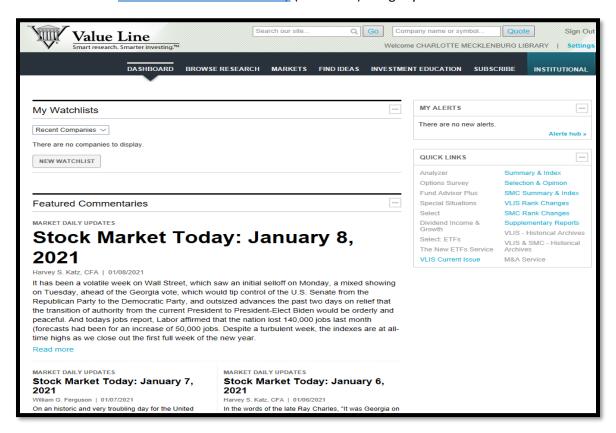
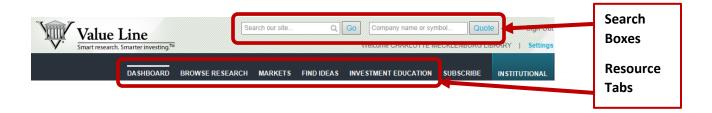


The Value Line Investment Survey features consensus earnings estimates for several companies and a business description of each company. Also included are recent corporate developments and performance rankings to predict relative price performance over the next 6-12 months. If you are new to Value Line this tutorial from Niche Academy (4 minutes) will get you started.



Value Line Dashboard - Top Navigation

Value Line allows you to instantly search the site with two search boxes. Use the left search box to search the site and use the right search box for an asset quote – searchable by company name or ticker symbol.



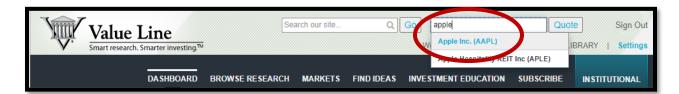
Resource Tabs

Below the search boxes are a series of tabs: Dashboard, Browse Research, Markets, Find Ideas, and Investment Education.

- Dashboard The Value Line Home Page Access all toolbars and quick links here.
- **Browse Research** Keeps track of the stocks you view during a session, making it easy to do side-by-side comparisons.
- Markets Lists articles for daily updates, featured commentaries, and industries.
- Find Ideas Has the most used research tools including Stock Screener.
- Investment Education Tab Resources on using Value Line and guides on investing.

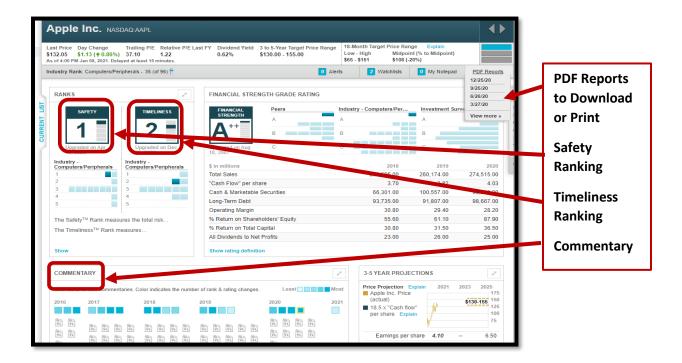
Company Quick Search

Type the company name or ticker symbol in the search box and select that company from the list of known companies that appear. Click on the "Quote" button to open the full report.



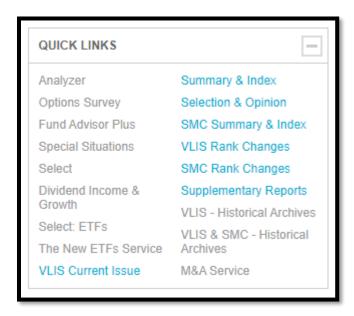
Company Information

Each stock is given a Safety ranking that represents Value Line's assessment of the potential risk involved. Timeliness rankings represent the likelihood of the stock performing well and increase in price over the next 6-12 months. In the Commentary section, experts provide written analysis and articles that are periodically updated. Printable PDF Reports are available. Reports are listed in order by latest report. If you are familiar with the Value Line print edition, these reports are exactly like the reports in the print editions of Value Line.



Dashboard Quick Links

Do you use the Value Line print edition? If so, this is the section for you! All your favorite reports are shown in PDF just as you would see them in the print edition! On the Value Line Dashboard, they are located on the right side of the page as "Quick Links." The links shown in blue are what is available with the library's Value Line digital subscription.



Value Line Regular Edition Summary & Index (most recent print issue)

Value Line Selection & Opinion (most recent print issue)

Small & Midcap Summary & Index (most recent print issue)

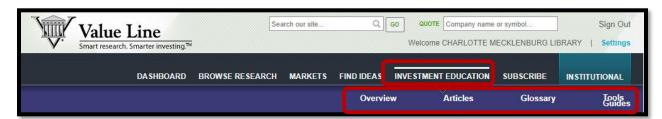
Value Line Investment Survey (Regular Edition) Rank Changes

Small & Midcap Rank Changes

Supplementary Reports – additional company reports listed by most recent first

Value Line Investment Survey Current Issue (most recent print edition issue) click on company report PDFs to get replication of print edition.

Need More Help?



Click the Investment Education Tab for help to use Value Line. There are educational articles, a glossary, and tool guides. There are <u>Instructional videos via YouTube</u> to help navigate the site. Beginning users are encouraged to review the glossary and tool guides first before using Value Line.